#### **TILAPIA 2015 KUALA LUMPUR**

# VIETNAM TILAPIA 2015: ACCELERATING START

Dr. Nguyen Huu Dzung Vice President

Vietnam Association of Seafood Exporters and Producers (VASEP)

Kuala Lumpur - April 2 - 4, 2015

#### Vietnam Fisheries 2014: An overview

• Land area: 329,560 sq km

• Coast line: 3,260 km

• EEZ area: 1 million sq. km

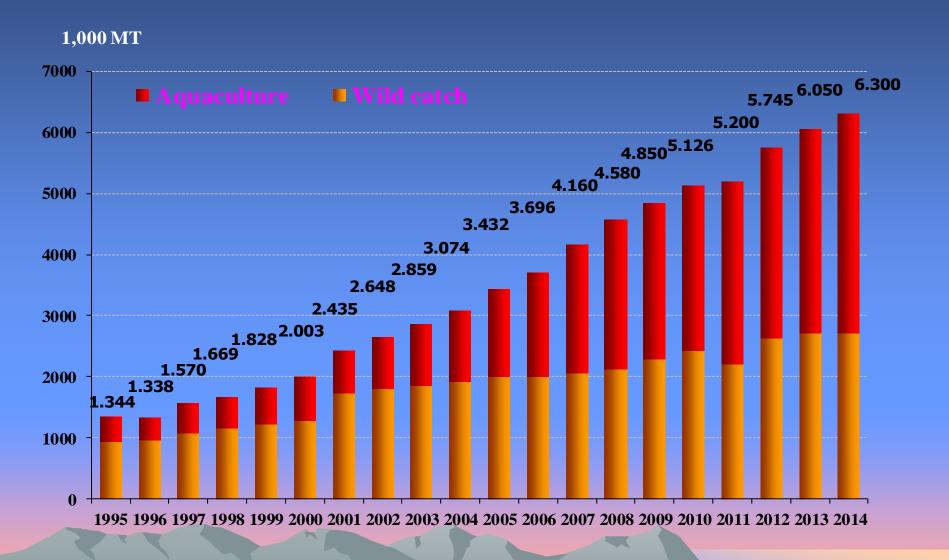
• Total production: 6.30 million MT (+ 4.4% to 2013)

Catching: 2.71 million MT (+

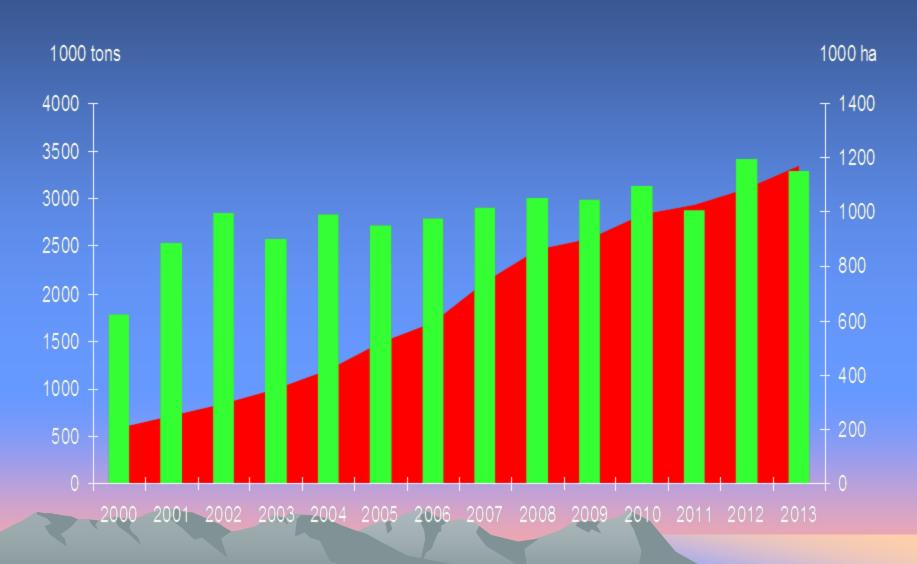
Aquaculture: 3.61 million MT (+ 4.8% to 2013)

- Export turnover : US\$ 7.836 billions (+ 16.5% to 2013).
- Labour force: more than 4.5 millions
- Fisheries continued to be a key national economic sector:
- > Take 4-5% GDP;
- > Take 5 -6% of total national export turn-over.
- > Rank 4th Global for seafood export (follow: China, Norway, Thailand)
- Rank 5<sup>th</sup> national for export value (follow: electronics, garment, crude oil, shoes)

#### Fisheries & Aquaculture Production



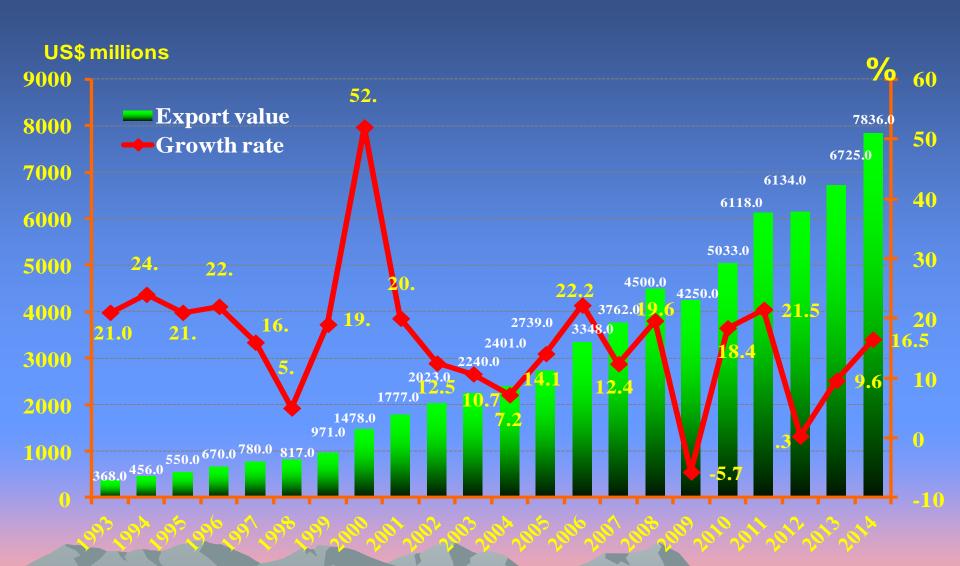
#### **Aquaculture Area & Production**



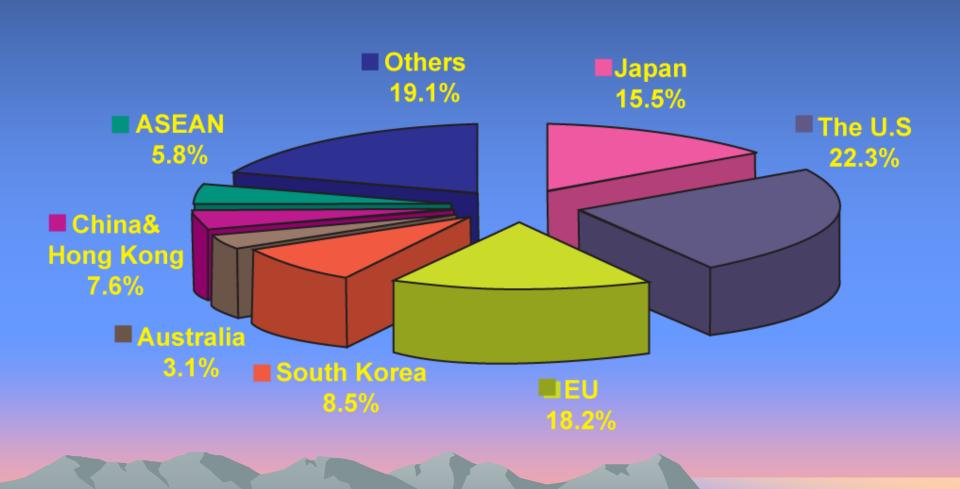
#### **Seafood Processing Industry 2014**

- 567 seafood industrial processing plants
- 455 plants qualified for exporting to the EU (compared to 1999: 17 only)
- More than 550 plants are meeting national standards of hygiene and safety, including GMP, SSOP, HACCP and ISO
- Processed seafood volume was over 1,500,000 tons
- Lacking of running capital, weak access possibility to the bank
- Shortage of raw materials: bigger from year to year
- Imported raw seafood for re-processing increased
- Product diversification enlarged, value-added products accepted by many supermarket chains in the US, EU & Japan

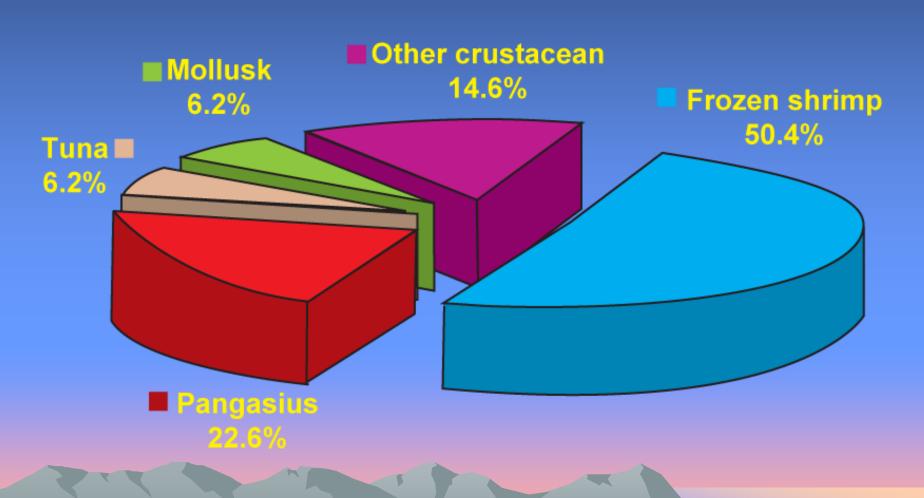
#### Vietnam Seafood Exports 1993-2014



### Export Markets Structure 2014 (By Value)



### **Export Products Structure 2014**(By Value)



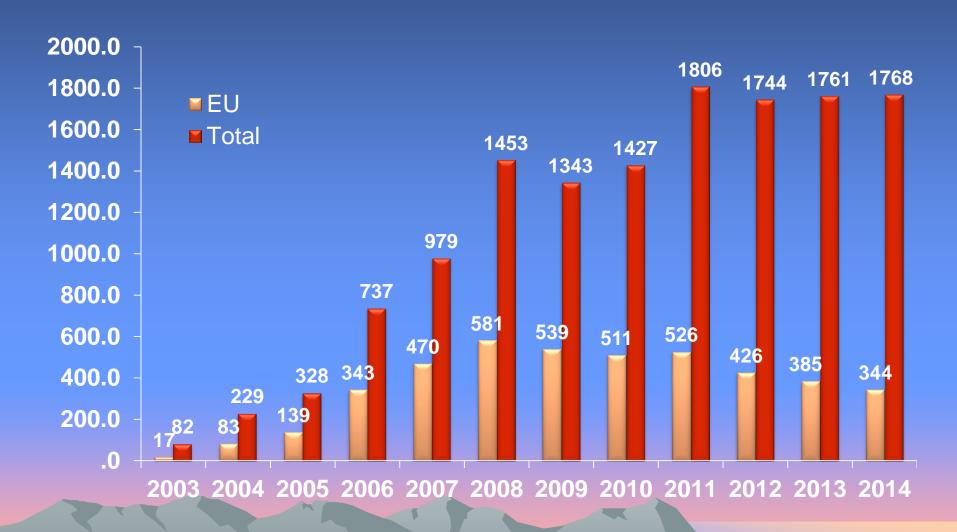
## Export Products Structure 2014 (By Value)

Products	2014	Compared with 2013	
(HS 03 and 16)	US\$ 10 <sup>6</sup>	%	
Shrimp	3.952.910	+26.9	
Pangasius	1.768.157	+0.4	
Tuna	484.235	- 8.1	
Cephalopods	483.296	+8.0	
Tilapia	35.784	+ 265.3	
Other seafood	1.116.560	+31.1	
Total	7.836.037	+16.5	

#### Vietnam's Pangasius Story

- Vietnam's 2<sup>nd</sup> important farmed species, after shrimp
- Export value in 2014 was US\$ 1.768 bill.
- Fastest development: from 2003 to 2008: 1.5 mill. tons
- Very high productivity: 500 ton/ha/crop
- Most vertically integrated farmed fish in Vietnam, 70% fish volume farmed by processors, modernization of farming and processing technology
- Many producers certified by BAP, Global GAP; first 27 farms ASC certified, with more 20% total production
- · Against by US catfish: Antidumping case from 2002
- · Good fish but link with bad opinions in some markets

#### Pangasius Export Value, 2003-2014



### Pangasius Raw and Value-added 2014 Value-added Ratio: 0.92%!!!

Frozen fillet and other raw products		Value-added products					
Nr	Markets	Value (mill. USD)	Share (%)	Nr	Markets	Value (mill. USD)	Share (%)
1	USA	336.483	19.21	1	Netherlands	5.874	35.96
2	Brazil	122.970	7.02	2	Thailand	2.296	14.05
3	Mexico	115.088	6.57	3	China & HK	0.935	5.73
4	China & HK	112.217	6.41	4	The U.K	0.895	5.48
5	Spain	72.007	4.11	5	Germany	0.849	5.20
6	Columbia	70.118	4.00	6	Australia	0.748	4.58
7	Saudi Arabia	58.649	3.35	7	Singapore	0.615	3.77
8	The Netherlands	52.864	3.02	8	Switzerland	0.551	3.37
9	Egypt	45.734	2.61	9	Spain	0.476	2.91
10	Australia	42.456	2.42	10	UAE	0.440	2.69
Subt	otal	1,028.585	58.72	Subt	otal	13.678	83.74
Othe	er markets	723.237	41.28	Othe	r markets	2.657	16.26
Tota	ì	1,751.822	100.00	Tota	1	16.335	100.00

#### Vietnam Tilapia Story

- Introduced to Vietnam from late 1950
- The Vietnam's 2<sup>nd</sup> white farmed fish, after Pangasius
- 50 years history mainly in small scale, slow development
- Use more for domestic consumption, less for export
- Export value in 2014: US\$ 35.7 mill. (2% of Pangasius only, but increased 265% compared to 2013!)
- First Tilapia farms have been ASC certified by 2013
- New waves of radical renovation started from 2014
- One farmed fish of huge future for Vietnam

#### Present Vietnam Tilapia Farming

- Two main species:
  - Red (*Oreochromis* sp.) mainly for domestic
  - Black (*Oreochromis niloticus*) mainly for export
- Two main farming models:
  - Monoculture
  - Poly-culture with shrimp to reduce EMS
- Two main kinds of farming facilities:
  - Cages in rivers, reservoirs and lakes
  - Earth ponds
- Pond: 15,992 ha (3% national freshwater farming area)
- Cage's volume in rivers and lakes: 410.732 m<sup>3</sup>

#### Vietnam Farmed Tilapia

- Mainly farmed in cages in open water bodies
- Concentrated on Mekong Delta, Central and Northern
- **2014: Production 125,000 tons (+25% to 2013)**
- 2015: National Program for Tilapia Development
- Directorate of Fisheries has planed to 2020:
  - ✓ Farming areas: 25,000 ha
  - ✓ Production: 200,000 tons
  - **✓** Exported: 80,000 tons of final products.

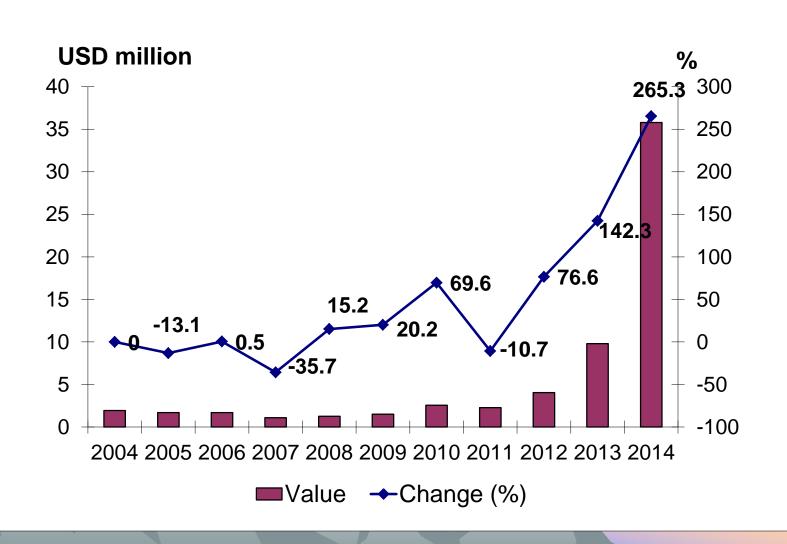
### **Brook-stock and Fingerlings Production**

- In 2014, total 236 tilapia seed production facilities
- Brood-stock: 44 facilities, annually 940,000 brook-stocks
- Resources of brook-stock: Mainly imported
- Fingerlings production: 455 millions (Northern provinces have produced 173 millions)
- Mono-sex fingerlings quality is poor
- Not yet seed vaccination, quality and disease control

#### Tilapia Export Development, 2004-2014

Years	Volume (ton)	Export value (USD)	Change (%)
2004	974	1,946,196	-
2005	827	1,691,555	-13.1
2006	812	1,699,994	0.5
2007	412	1,092,550	-35.7
2008	480	1,258,179	15.2
2009	536	1,511,940	20.2
2010	848	2,563,928	69.6
2011	_	2,289,512	-10.7
2012	-	4,043,158	76.6
2013		9,794,643	142.3
2014		35,784,642	265.3

#### Vietnam' Tilapia Export 2004-2014



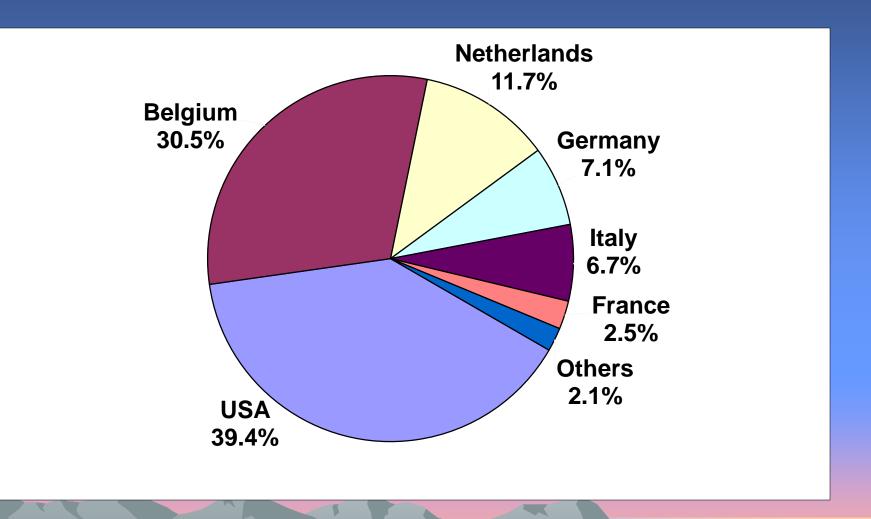
#### Vietnam Tilapia Export

- Export of tilapia from Vietnam is increased in last 10 years, but very slowly.
- In 2005 export value of tilapia was only 1.691 million USD
- In 2014, Vietnam exported tilapia to 60 markets, valued at 35.784 million USD, increased 265% to 2013.
- Top 5 markets took US\$ 21.756 million (60.8 %).
- Top 3 are:
  - ✓ USA 8.911 million USD (24,9%),
  - ✓ Spain 4.450 million USD (12.4%)
  - ✓ Colombia 3.718 million USD (10.4%)
- Vietnam tilapia export still very small, equal 1% of China.

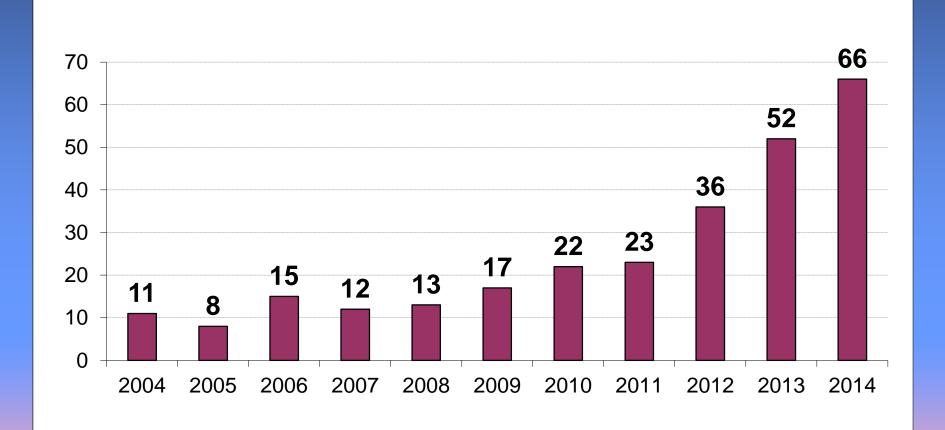
#### Tilapia Export Market Structure 2005

Country	Value (USD)	Percentage
USA	666,752	39.4%
Belgium	515,418	30.5%
The Netherlands	197,880	11.7%
Germany	119,723	7.1%
Italy	114,107	6.7%
France	42,346	2.5%
Others	35,330	2.1%
<b>Grand Total</b>	1,691,555	100.0%

#### Tilapia Export Market Structure 2005



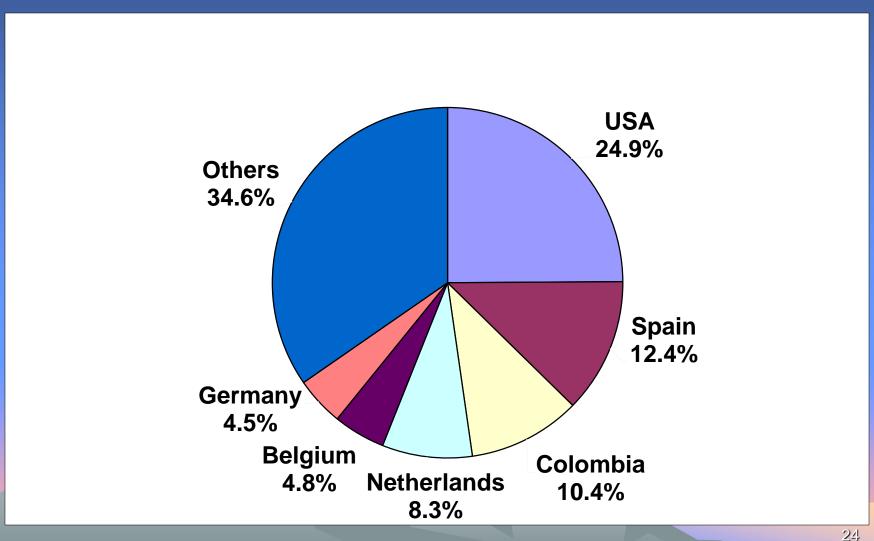
#### Number of Tilapia Export Markets



#### Tilapia Export Market Structure 2014

Country	Value (USD)	Percentage
USA	8,911,672	24.9%
Spain	4,450,093	12.4%
Colombia	3,718,744	10.4%
Netherlands	2,974,238	8.3%
Belgium	1,717,745	4.8%
Germany	1,614,374	4.5%
Others	12,397,777	34.6%
<b>Grand Total</b>	35,784,642	100.0%

#### Tilapia Export Market Structure 2014



#### Vietnam Tilapia Advantages

- Strong & dynamic farming and processing capacities
- Rich experiences in pangasius industry, easier shifted to tilapia
- Large and still clean water environment
- International feed industry in country
- Young and skillful labor forces
- Existing large partners in different markets
- Improved aquaculture management policy.

#### Vietnam Tilapia Challenges

- Un-controlled environment of open water bodies
- Shifting farm cage to the modern earth pond model
- Controlling production in an ecological region
- Quality of brook-stock and mono-sex fingerlings
- Lacking vaccines to prevent diseases
- Increased feed price and main input raw materials
- Lacking a well designed and managed program
- Lacking guaranteed better price between certified and non-certified products
- Social responsibility to surrounding communities

#### Vietnam Tilapia Champions

- NAVICO: Big Pangasius producer and now Nr 1
   Tilapia farmer of Vietnam An Giang province
- VINH HOAN: Nr 1 Vietnam's Pangasius producer
  - Dong Thap and Tien Giang provinces
- MINH PHU: Nr 1 Vietnam' Shrimp producer Ca Mau and Hau Giang province
- HOANG LONG: The First Tilapia Farm Certified by ASC – Dong Thap Province
- Will be much more this and in the coming years

#### NAVICO Tilapia

- Huge cage systems in Mekong River (20 km long!)
- Establishment of High Quality Tilapia Fingerlings Production Center with capacity to 1 billion fingerling a year
- Rich experiences on farming, processing and export
- Modern large processing plants for pangasius ready to be shifted to tilapia
- International technical experiences (Dr. David Little)
- High quality brood-stock Cooperation program with GenoMar (Norway)

### NAVICO Tilapia Challenges

- Poor water quality management in cage culture in rivers: Selection the right sites for cages
- Control discharge resources to the rivers
- Diseases control and fish health management in river cage culture
- Brook-stock and fingerling production and quality
- Vaccine for tilapia
- Development of "Mekong Tilapia" brand
- Set up a quota system for tilapia production.

#### Thank You and Let's Working Together!

